Get going with

OverDrive on tablets and smartphones

Step 1

Download the OverDrive app from your device's app store or http://app.overdrive.com.

Step 2

Open the OverDrive app. Follow the prompts to sign up using your library card number.

If you're under 13, select *I am under 13 years old* instead.

Step 3

Tap *Add a Library* and search for Washington County Library. Tap your library, then tap Washington County Library.

Step 4

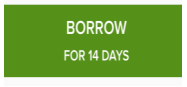

In the library's OverDrive collection, sign in, and borrow a title. You'll need a valid library card to complete this step. You may place a hold on books currently checked out.

Step 5



Borrowed titles appear in the *Checkouts* page under *My Account.*

To read offline, choose the EPUB eBook format and tap *Add to App*. Your book will download and appear on your *Bookshelf* in the top left menu.

To read while connected to Wi-Fi, select *Read Now.*

Get going with

OverDrive on tablets and smartphones

To Return eBooks Early

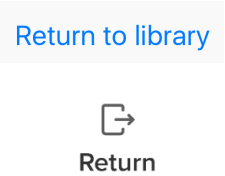

If you downloaded the book, go to your Bookshelf and tap and hold on the book cover. Tap *Return to library.*

If you did not download the book, go to your Checkouts page and tap return under the book cover.

eBook Policies

- All customers of Washington County libraries with a valid library card may check out eBooks.
- Customers are limited to 10 titles at a time.
- eBooks are checked out for up to 21 days.
- You may have up to 10 holds at a time. An email is required to place a hold.
- When they become available, requested items are held for 72 hours. You may also choose to have a requested title checked out to you automatically when it becomes available.
- eBooks can be renewed if there are no other holds.